#### Features/Benefits

- Positive tactile feeling
- J or G terminations
- Various heights
- IP67

### **Typical Applications**

- Automotive
- Medical instruments
- Industrial electronics
- Network infrastructure and IT
- Elevator



#### **Specification**

FUNCTION: Momentary action

CONTACT ARRANGEMENT: 1 make contact = SPST, N.O.

TERMINALS: J bend & Gullwing type for SMT

SEALING: IP67 except KSC5 (IP50)

## **Liability Limitation**

This datasheet does not provide enough information for applications that require a certain level of quality or safety such as automotive, medical systems, or safety equipement. Please contact customer service for the contractual specification package.

**Environmental**Silver
Gold

OPERATING TEMPERATURE: -40°C to 85°C -40°C to 125°C

STORAGE TEMPERATURE: -55°C to 85°C -55°C to 125°C

#### **Process**

SOLDERING: Depending on the application, this component is suited to the following methods:

- Terminals being silver or gold plated over a nickel barrier, the use of slightly activated flux is suitable.
- Soldering on double wave machine for vertical versions: soldering time ≤ 5 sec.
- Cleaning according to typical washing processes.
- Lead free reflow soldering process in accordance with IEC 61760-1.

Electrical	Silver	Gold
MAXIMUM POWER:	1 VA	0.2 VA
MAXIMUM VOLTAGE:	32 VDC	32 VDC
MINIMUM VOLTAGE:	20 mV	20 mV
MAXIMUM CURRENT:	50 mA	10 mA
MINIMUM CURRENT:	1 mA*	0.1 mA

DIELECTRIC STRENGTH (50 Hz, 1 min.): ≥ 250 Vrms

CONTACT RESISTANCE:  $\leq 100 \text{m}\Omega$ 

INSULATION RESISTANCE (100 V):  $\geq$  10M  $\Omega$ 

BOUNCE TIME: ≤ 1 ms

 $^{\star}$  Ultra low current with 10  $\mu\text{A}$  - 1 VDC version are available upon request for KSC2 and KSC4

#### **Packaging**

Tape and Reel (see series for quantity information)

NOTE: Specifications listed above are for switches with standard options.

#### **KSC Product Range**

KSC1	KSC2	KSC3	KSC4	KSC5	KSC6	KSC7	KSC8	KSC9	KSC10
Without actuator	Soft actuator	Hard actuator	Soft actuator	Hard actuator	Hard actuator	Soft actuator	Hard actuator	Hard actuator	Soft actuator
H = 2.5 mm	H = 3.5 mm	H = 3.5 mm	H = 5.2 mm	H = 5.6 mm	H = 7.7 mm	H = 4.3 mm	H = 4.9 mm	H = 7.7 mm compatible with button	H = 4.9 mm
IP67	IP67	IP67	IP67	IP50	IP67	IP67	IP67	IP67	IP67

















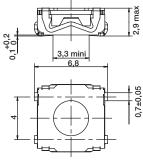


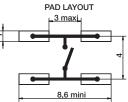


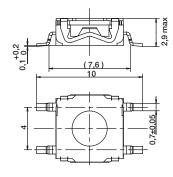
Note: KSC Series is subject to variants. Please contact customer service for other options.

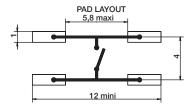




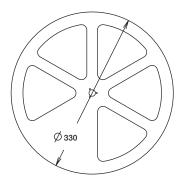


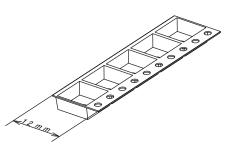




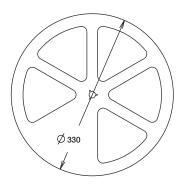


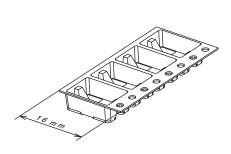
12 MM





16 MM





12 mm	Pieces	16 mm	Pieces
KSC1J	2,000	KSC1G	2,000
KSC2J	2,000	KSC2G	2,000
KSC3J	2,000	KSC3G	2,000
		KSC4J & G	1,000
		KSC5J & G	1,000
		KSC6J & G	750
		KSC7J & G	1,000
		KSC8J & G	1,000
		KSC9J & G	750
		KSC10J & G	1,000



Dimensions are shown: mm Specifications and dimensions subject to change

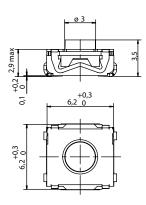


## KSC2 soft actuator 3,5 mm high





Туре	Operating force FA (Newtons)	Operating life (operations)	Travel (mm)
KSC201	1.6 ± 0.6	5,000,000	0.3 ± 0.2
KSC221	$2 \pm 0.5$	500,000	0.35 + 0.25/- 0.15
KSC222	$2 \pm 0.5$	1,000,000	0.35 + 0.25/- 0.15
KSC241	$3.5 \pm 0.9$	300,000	$0.5 \pm 0.2$
KSC251	5.55 ± 1.45	300,000	$0.5 \pm 0.2$
KSC241 SPD	$3.55 \pm 0.9$	300,000	$0.5 \pm 0.2$
KSC251 SPD	6.2 ± 1.55	100,000	$0.6 \pm 0.2$



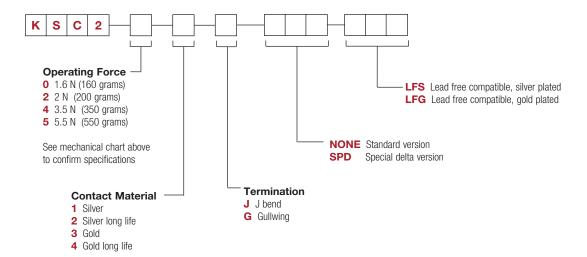
#### **Packaging**

Switches delivered on continuous tape & reels of 2,000 pieces Dimensions according to EIA RS-481/ IEC 60286-3 standard External diameter 330 ± 2 mm


#### **How To Order**

Our easy build-a-switch concept allows you to mix and match options to create the switch you need. To order, select desired option from each category and place it in the appropriate box.

However, please note that all the combinations of these options are not feasible. For any part number different from those listed above, please consult your local representative.









Specifications and dimensions subject to change

# **Mouser Electronics**

**Authorized Distributor** 

Click to View Pricing, Inventory, Delivery & Lifecycle Information:

## **C&K Switches:**

KSC201GLFS KSC201JLFS KSC223GLFG KSC223JLFG KSC243GLFG KSC243JLFG KSC233JSPDLFG KSC221JLFS KSC222JLFS KSC222GLFS KSC221GLFS KSC241GLFS KSC241JLFS KSC252JLFS