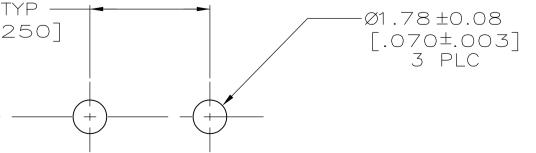
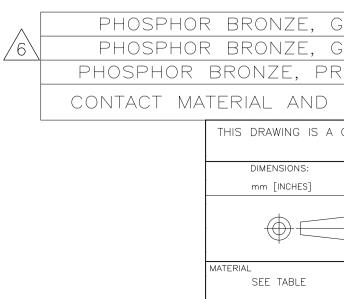


А

4805 (3/11)



RECOMMENDED MOUNTING HOLE PATTERN FOR 1.57 [.062] THICK P.C. BOARD



	2			1			
LOC	DIST	REVISIONS					
CM	00	P	LTR	DESCRIPTION	DATE	DWN	APVD
	•		N2	REVISED PER ECR-12-011660	25JAN13	KH	ТМ
					1	1	

1 PARTS COMPLY TO AMP SOLDERABILITY SPECIFICATION 109-11-3.

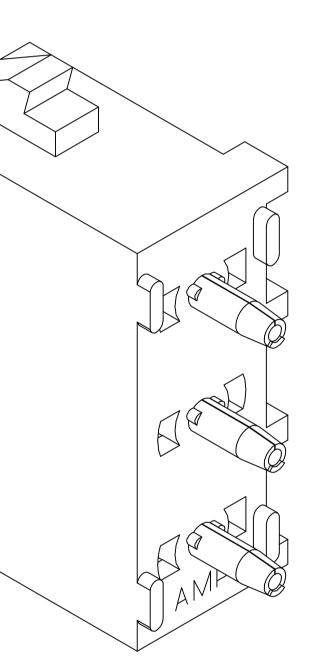
CONTACT IS PLATED OVERALL WITH 0.00127 [.000050] NICKEL, THEN 0.00076 [.000030] GOLD OVER CONTACT LENGTH INDICATED AND MATTE TIN LEAD ON SOLDER TAIL END.

CIRCUIT IDENTIFICATION CHARACTERS ARE ADJACENT TO THE INDICATED CAVITIES, BUT LOCATION AND ORIENTATION MAY DIFFER FROM PRINT.

4 DIMENSIONS IN BRACKETS ARE IN INCHES.

CONTACT IS PLATED OVERALL WITH 0.00127 [.000050] NICKEL, THEN 0.00076 [.000030] GOLD OVER CONTACT LENGTH INDICATED AND MATTE TIN ON SOLDER TAIL END.

6 SUPERSEDED BY 350825-4



3-DIMENSIONAL MODEL NTS

GOLD /5	NYLON,UL94V-0,WHITE	350825-4		
GOLD /2	NYLON,UL94V—0,WHITE	350825-2		
RE-TIN	NYLON,UL94V-0,WHITE),WHITE 350825-1		
FINISH	HOUSING MATERIAL	PART NUMBER		
. CONTROLLED DOCUM	CHK 8–19–98	TE Connectivity		
O PLC ± - 1 PLC ± - 2 PLC ± 0.13 [3 PLC ± -	APVD 8-19-98 NAME M. TRULL SOCKET H PRODUCT SPEC	HEADER ASSEMBLY, 3 CIRCUIT SAL MATE-N-LOK TM		
4 PLC ± -	D'30' SIZE CAGE CODE DRAWING NO	RESTRICTED TO		
FINISH SEE TABLE	WEIGHT _ A1 00779 C-3508	825 —		
	CUSTOMER DRAWING	SCALE 5:1 SHEET OF REV N2		

В

Mouser Electronics

Authorized Distributor

Click to View Pricing, Inventory, Delivery & Lifecycle Information:

TE Connectivity: 350825-1