.100" x .100" Low Profile, SMT Straight, Straight and Rt Angle Through-Hole

2500 Series



- Low profile, space saving design
- Center slot polarization prevents mis-insertions and reduces insertion time
- Dual slot polarization means broader compatibility with competitive polarization designs (not 10 pos.)
- Optional retainer clip for locking sockets in place and increasing connection reliability in vibration-prone environments
- Optional high temperature insulator suitable for "no lead" soldering operations
- High temperature option in through-hole version suitable for "paste in hole" reflow soldering techniques
- Exposed solder tails (on right angle version) provide ease of cleaning and reduced repair costs
- Straight surface mount version available
- RoHS Compliant. See the Regulatory Information Appendix (RIA) in the "RoHS Compliance" section of www.3Mconnector.com for compliance information (RIA E1 and C1 apply).

Date Modified: February 15, 2010

TS-0770-G Sheet 1 of 5

# **Physical**

Insulator

Material: Glass Filled Polyester (PBT), Glass Filled Polyester (PCT)-

**High Temperature Option** 

Flammability: UL 94V-0

Color: Gray (PBT), Beige (PCT) or Black (PCT)

Contact Material: Copper Alloy

Plating

Underplating: 100 μ" [ 2.54 μm ] Nickel - Overall Wiping Area: Gold (See Ordering Information)

Solder Tails: 200 μ" [ 5.08 μm ] Tin Lead or Matte Tin (See Ordering Information)

Marking: 3M Logo, Part Identification Number and Orientation Triangle

#### **Electrical**

**Current Rating: 2A** 

Insulation Resistance:  $>1 \times 10^9 \,\mathrm{W}$  at  $500 \,\mathrm{V}_{\mathrm{DC}}$ Withstanding Voltage:  $1000 \,\mathrm{V}_{\mathrm{RMS}}$  at Sea Level

#### **Environmental**

**Temperature Rating:**  $-55^{\circ}$ C to  $+105^{\circ}$ C

**Process Rating:** 260°C, (High Temperature and PCT insulator versions only), single pass,

(profile per J-STD-020C) PBT insulator version, maximum molded

insulator temperature 191°C (solder wave process only)

Moisture Sensitivity Level: 1 (per J-STD-020C)

UL File No.: E68080

.100" x .100" Low Profile, Straight Through-Hole

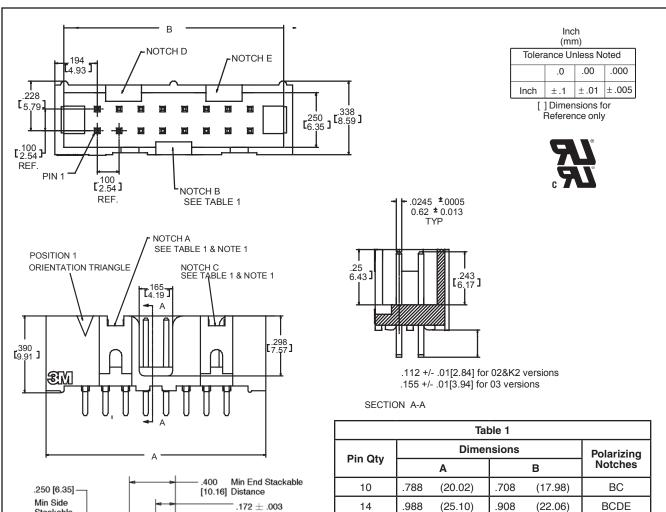


	Table 1						
	Pin Qty	Dimensions				Polarizing	
			Α		В	Notches	
	10	.788	(20.02)	.708	(17.98)	ВС	
	14	.988	(25.10)	.908	(22.06)	BCDE	
	16	1.088	(27.64)	1.008	(25.60)	ABCDE	
	20	1.288	(32.72)	1.208	(30.68)	ABCDE	
	24	1.488	(37.80)	1.408	(35.76)	ABCDE	
	26	1.588	(40.34)	1.508	(38.30)	ABCDE	
	30	1.788	(45.42)	1.708	(43.38)	ABCDE	
	34	1.988	(50.50)	1.908	(48.46)	ABCDE	
	40	2.288	(58.12)	2.208	(56.08)	ABCDE	
	50	2.788	(70.82)	2.708	(68.78)	ABCDE	
	60	3.288	(83.52)	3.208	(81.48)	ABCDE	
	64	3.488	(88.60)	3.408	(86.56)	ABCDE	

Stackable

Distance

 $\oslash$  .035  $\pm$  .003 [0.89]

Optional Hole for

Polarization Peg

Position 1 as indicated

by Triangle

1. Notches A & C will accomodate 3M Polarizing Keys (3M Part #3518 or N3518).

Recommended P.C. Board Hole Pattern (Shown for mounting side of board.)

2. Contact tails .0245 [0.622] wire with .0075 [0.191] corner radii & .028 [.072] diagonal.

[4.37]

.035 [0.89] Dia

 $0.050 \pm 0.003$ [1.27]

 $\pm .003$ 

[2.54]

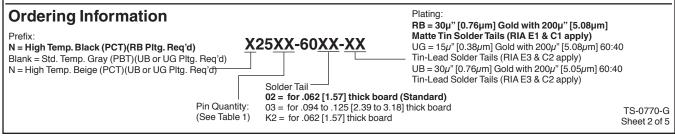
 $\pm .003$ 

[2.54]

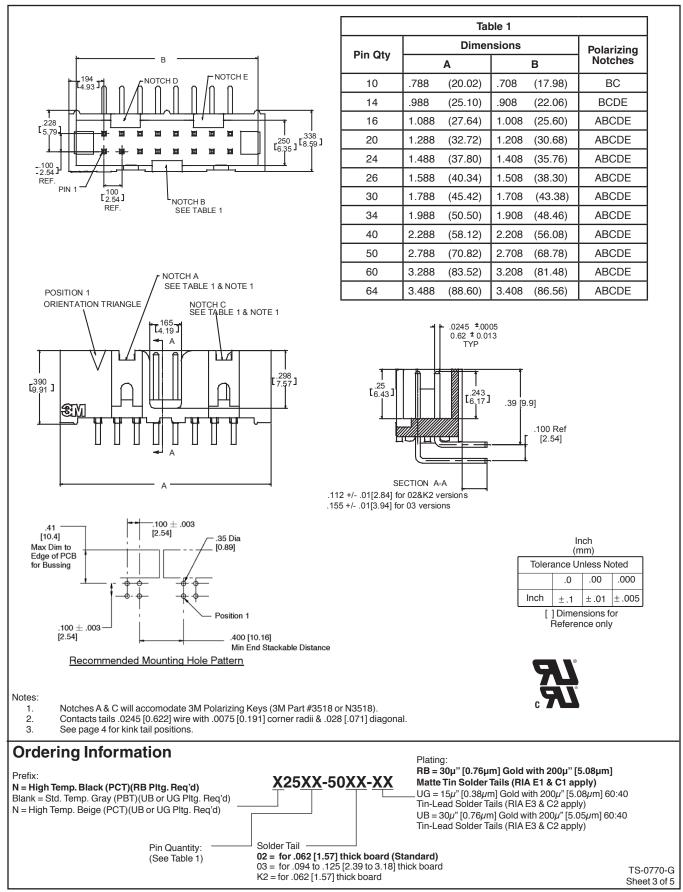
See page 4 for kink tail positions.

0

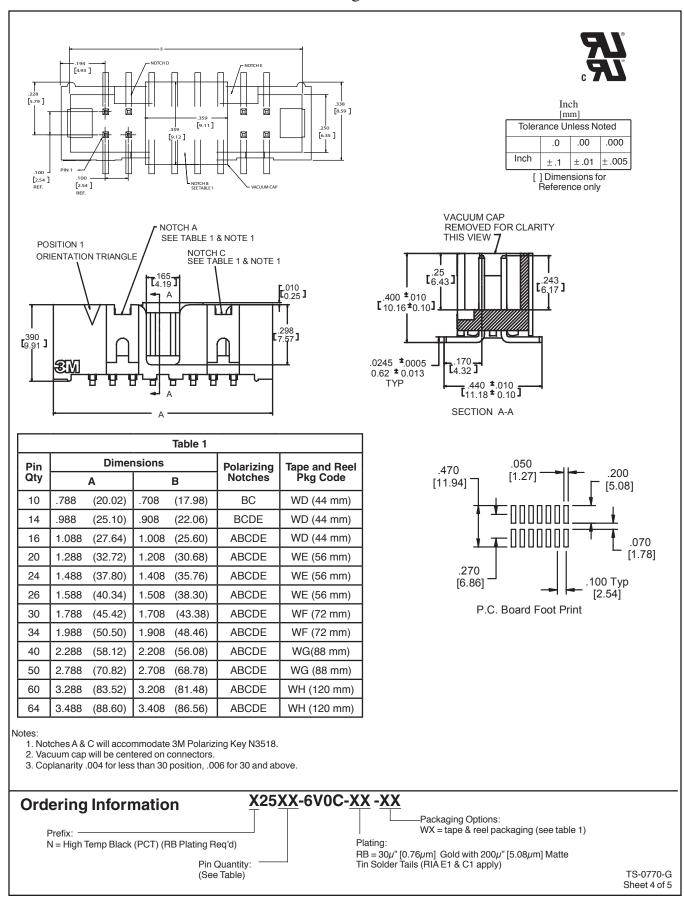
4. Solder stand offs facilitate .01 clearance above board for reflow soldering.



## .100" x .100" Low Profile, Right Angle Through-Hole



### .100" x .100" Low Profile, Surface Mount Straight



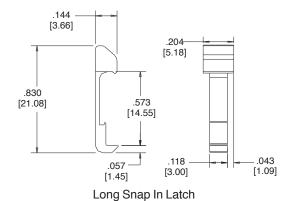
#### .100" x .100" Low Profile, Accessories

2500 & 3000 Series Shrouded Header					
Total Number of Pins	Number of Tails Kinked	Positions Kinked			
10	4	3	4	7	8
14	4	3	4	11	12
16	4	3	4	13	14
20	4	3	4	17	18
24	4	3	4	21	22
26	4	3	4	23	24
30	4	5	6	25	26
34	4	7	8	27	28
36	4	7	8	27	28
40	4	7	8	33	34
50	4	7	8	43	44
60	4	11	12	49	50
64	4	11	12	53	54

Kinked Tail Detail:

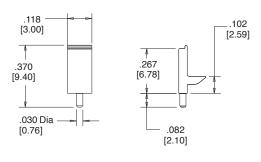
Kink is located .05" below bottom surface of plastic. External radius of kink toward part centerline.

Part Number	Material	Color
3505-33B	Nylon	Black
3505-33	Nylon	Gray



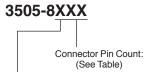
Note: Latches not compatible with reflow soldering. For reflow soldering, attach latches after soldering.

Part Number	Material	Color
3201-3	PCT	Black
3201-1	PBT	Gray

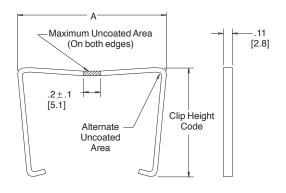


Polarizing Post

Connector Pin Qty	Dimension A
10	.81 (20.6)
14	1.02 (25.9)
16	1.12 (28.4)
20	1.32 (33.5)
24	1.52 (38.7)
26	1.63 (41.4)
30	1.83 (46.4)
34	2.03 (51.6)
40	2.33 (59.2)
50	2.83 (71.9)
60	3.33 (84.6)
64	3.53 (89.7)



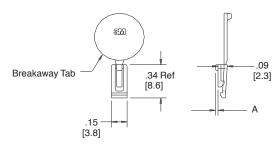
Clip Height Code
0 = .31 [ 7.9 ] for Sockets W/O
Strain Relief
1 = .53 [ 13.5 ] for Sockets
with Strain Relief



Short/Long Socket Retainer Clip

Note: Stainless steel with gray polyurethane coating.

Part Number	Material	Color	Dim A	
N3518	LCP	Black	0.02	
3518	PBT	Grav	0.02	



Note: 3M™ Scotch-Weld™ Epoxy Adhesive 2216 B/A

Polarizing Keys

TS-0770-G Sheet 5 of 5

# **Important Notice** All statements, technical information, and recommendations related to 3M's products are based on information believed to be reliable, but the accuracy or completeness is not guaranteed. Before using this product, you must evaluate it and determine if it is suitable for your intended application. You assume all risks and liability associated with such use. Any statements related to the product which are not contained in 3M's current publications, or any contrary statements contained on your purchase order shall have no force or effect unless expressly agreed upon, in writing, by an authorized officer of 3M. Warranty; Limited Remedy; Limited Liability. This product will be free from defects in material and manufacture for a period of one (1) year from the time of purchase. 3M MAKES NO OTHER WARRANTIES

INCLUDING, BUT NOT LIMITED TO, ANY IMPLIED WARRANTY OF MERCHANTABILITY OR FITNESS FOR A PARTICULAR PURPOSE. If this product is defective within the warranty period stated above, your exclusive remedy shall be, at 3M's option, to replace or repair the 3M product or refund the purchase price of the 3M product. Except where prohibited by law, 3M will not be liable for any indirect, special, incidental or consequential loss or damage arising from this 3M product, regardless of

3M is a trademark of 3M Company.

the legal theory asserted.

6801 River Place Blvd. Austin, TX 78726-9000

www.3Mconnector.com

U.S.A. 1-800-225-5373

**3M Electronics Solutions Division**